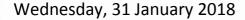
Data Snapshot

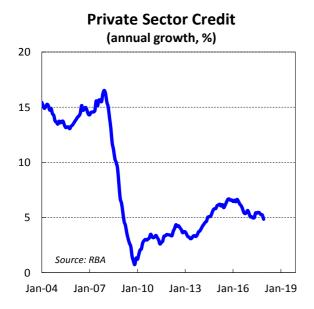


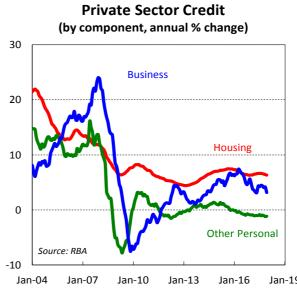


Private Sector Credit

Housing Slowdown Weighs In

- Private sector credit grew just 0.3% in December, following growth of 0.4% for two consecutive months. The annual pace of growth slowed from 5.2% in November to 4.8% in December, the slowest since May 2014.
- Much of the slowdown in credit growth reflects weaker conditions in the housing market.
 Housing credit grew 0.4% for a 6.3% annual gain. That was the weakest annual rate in a year. In particular, growth in credit for investor housing has softened considerably.
- Growth in other areas of credit was also soft in the month. Business credit grew 0.2% in
 December, and has been relatively weak in spite of elevated confidence and conditions reported
 among businesses in surveys. We note that weaker growth in credit may not necessarily
 translate into weaker spending, and that firm business conditions continue to suggest positive
 prospects for investment spending.
- Other personal credit remains the weakest form of credit and was flat over December. Annual
 growth continues to be in contraction, declining 1.1% in the year to December. High levels of
 household debt and slow growth in wages are resulting in an unwillingness by households to
 take on more personal debt.
- Overall, credit to the private sector is continuing to grow at a modest pace, and point to a moderate expansion in economic activity.





Private sector credit grew just 0.3% in December, following growth of 0.4% for two consecutive months. The annual pace of growth slowed from 5.2% in November to 4.8% in December, the

slowest since May 2014.

Much of the slowdown in credit growth reflects weaker conditions in the housing market. Housing credit grew 0.4% for a 6.3% annual gain. That was the weakest annual rate in a year. In particular, credit for investor housing has softened considerably, growing at just 0.3% in December for a 6.1% annual gain. The negative impact of regulatory measures remains concentrated on investor demand. Regulatory measures are continuing to have a disproportionate negative impact on investor demand.

Growth in other areas of credit was also soft in the month.

Business credit grew 0.2% in December, and has been relatively weak in spite of elevated confidence and conditions reported among businesses in surveys. We note that weaker growth in credit may not necessarily translate into weaker spending, and that firm business conditions continue to suggest positive prospects for investment spending. The annual pace of growth eased from 4.2% to 3.2% in December.

Other personal credit remains the weakest form of credit and was flat over December. Annual growth continues to be in contraction, declining 1.1% in the year to December. High levels of household debt and slow growth in wages are resulting in an unwillingness by households to take on more personal debt.

Implications

Weaker conditions in the housing market are driving a slowdown in overall credit, particularly for investors. The weakening trend of housing credit is expected to continue although overall housing credit is still outpacing growth in incomes.

The discrepancy between soft business credit growth and strong business conditions is more of a puzzle. That being said, the elevated conditions and a pickup in investment intentions still provide positive prospects for business spending despite softer growth in business credit.

Janu Chan, Senior Economist

Ph: 02-8253-0898

Contact Listing

Chief Economist	Senior Economist	Senior Economist
Besa Deda	Josephine Horton	Janu Chan
dedab@bankofmelbourne.com.au	hortonj@bankofmelbourne.com.au	chanj@bankofmelbourne.com.au
(02) 8254 3251	(02) 8253 6696	(02) 8253 0898

The Detail

The information contained in this report ("the Information") is provided for, and is only to be used by, persons in Australia. The information may not comply with the laws of another jurisdiction. The Information is general in nature and does not take into account the particular investment objectives or financial situation of any potential reader. It does not constitute, and should not be relied on as, financial or investment advice or recommendations (expressed or implied) and is not an invitation to take up securities or other financial products or services. No decision should be made on the basis of the Information without first seeking expert financial advice. For persons with whom Bank of Melbourne has a contract to supply Information, the supply of the Information is made under that contract and Bank of Melbourne's agreed terms of supply apply. Bank of Melbourne does not represent or guarantee that the Information is accurate or free from errors or omissions and Bank of Melbourne disclaims any duty of care in relation to the Information and liability for any reliance on investment decisions made using the Information. The Information is subject to change. Terms, conditions and any fees apply to Bank of Melbourne products and details are available. Bank of Melbourne or its officers, agents or employees (including persons involved in preparation of the Information) may have financial interests in the markets discussed in the Information. Bank of Melbourne owns copyright in the information unless otherwise indicated. The Information should not be reproduced, distributed, linked or transmitted without the written consent of Bank of Melbourne.